AccuPocket 150/400

Quick reference

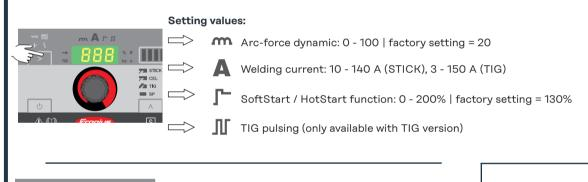


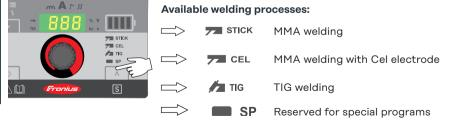


Safety

Before carrying out any work with the device, ensure that you have read and understood all the documents provided as well as those available online! This document does not describe all the functions of the device. For a complete description of the device, refer to the Operating Instructions!

Welding Settings





Operating Instructions

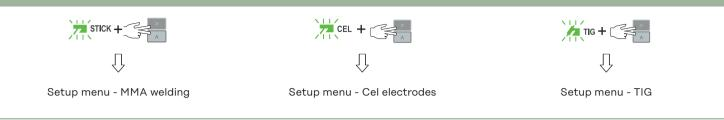


F

https://manuals.fronius.com/ html/4204260176



Accessing the setup menu



Changing welding parameters



Turn and press the adjusting dial to select and change parameters.

Starting current duration: 0.1 - 1.5 seconds | 0.5 seconds*

Automatic switch-off: 300 - 900* seconds / OFF

Parameters for MMA Welding



F5 Anti-stick: On*/OFF



Break voltage: 25 - 80 V | 45 V*



Software version



Factory setting

